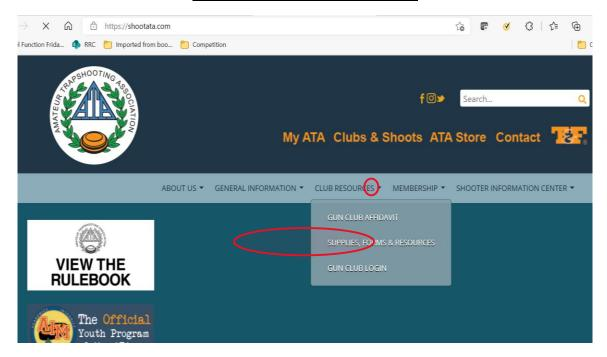
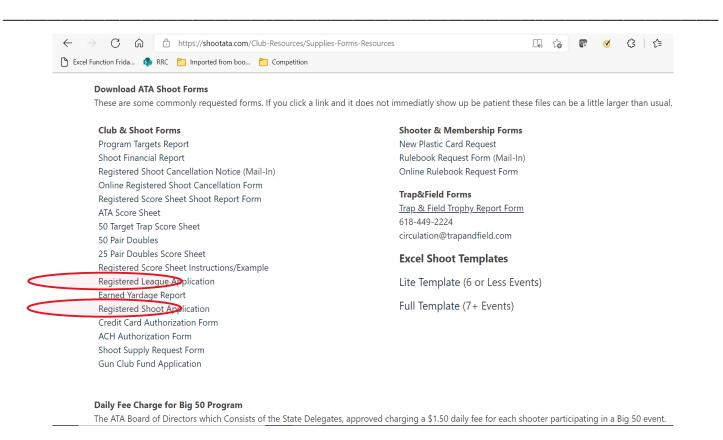
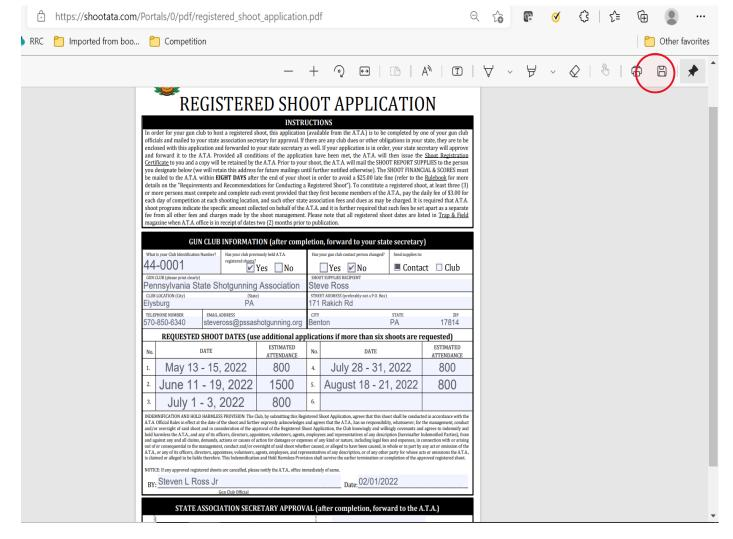
Registered Shoot Application



- Go to www.shootata.com
- Click on the dropdown arrow next to "Club Resources"
- Click on "Supplies, Forms, & Resources"



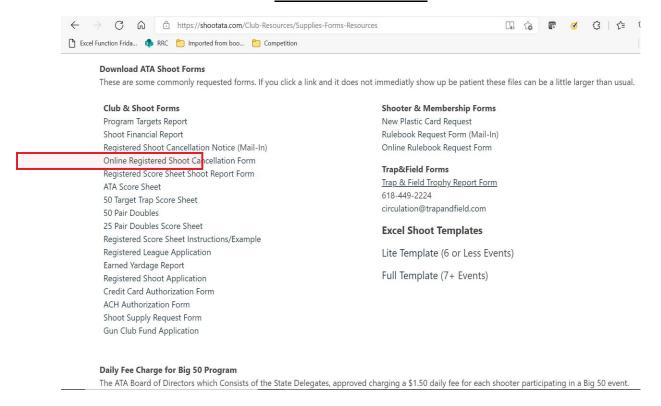
• Click on "Registered Shoot Application" or "Registered League Application" if you are registering a league.



- A fillable PDF format for the selected application will pop up in a separate window.
- You can type in the spaces and click in the checkboxes on the fields shown in the above example.
- Once completed, you can click on the save icon highlighted above and save a copy to your computer. Once saved, the form can be emailed to Cathy Parson at cparson@pssashotgunning.org for approval, which is the most efficient method. If you prefer, you can also print a copy and send US mail instead. Registered league applications must be mailed along with a check payable to ATA for the required amount for the league. Please send to:

Cathy Parson 1454 Woods Rd Shippensburg PA 17257

Shoot Cancellations



 From the same menu as the Registered Shoot Application on shootata.com, click "Online Registered Shoot Cancellation Form".



• Fill out the required information and select "Send" at the bottom. You will see a message pop-up at the top of the form that indicates the message has been sent and to notify your state representative. Once that is complete, please send an email to steveross@pssashotgunning.org and indicate the message was sent to the ATA along with the club's name, number, and date of the cancellation so I can keep track at the state level. All PA State daily fees for completed shoots should be sent to: PSSA, Event Reporting, PO Box 303, Elysburg PA 17824.